



## FACT CARD 2017-2018

Post Office Box 7010, El Dorado, AR 71731-7010 (870) 862.8131 800.955.2289

## www.southark.edu

#### Mission

South Arkansas Community College promotes excellence in learning, teaching, and service; provides lifelong educational opportunities; and serves as a cultural, intellectual, and economic resource for the community.

## Established: March 31, 1992

#### Accreditation

South Arkansas Community College is accredited by the Higher Learning Commission, Web site: www.higherlearningcommission.org

## SouthArk Strategic Plan 2017-2022: Transformational Journey

Pathways: Foster student success through pathways to completion.

Connections: Strengthen connections through communication and partnerships. Campus Culture: Broaden a campus culture of respect and awareness of individual needs, abilities, and potential.

Student Experience: Enhance the student experiences.

F	Programs
LIBERAL ARTS	Business and Information Technology Accounting Business Computer Information Technology Entrepreneurship Office Occupations
HEALTH SCIENCES  Emergency Medical Services  Basic EMT  Paramedic  Medical Coding  Occupational Therapy Assistant Phlebotomy  Physical Therapist Assistant	Caroline Hammond, M.N.Sc., Dean Nursing Practical Nursing Registered Nursing: LPN to RN Radiologic Technology Respiratory Therapy Surgical Technology
CAREER AND TECHNICAL EDUCATION Automotive Service Technology Cosmetology General Technology	Ray Winiecki, M.S., Dean Industrial Technology Process Technology Welding Technology
Workforce and Continuing Educ Adult Education	ATIONSherry Howard, M.B.A., Dean Community Education

#### Academic and Career Achievement Program Corporate Education Administration

	Auministration
Dr. Barbara Jones	President
Dr. James Bullock	Interim Vice President for Academic Affairs/Provost
Dr. Derek Moore	Vice President for Student Services
Mr. Carey Tucker	Vice President for Finance & Administration
Dr. W.T. Kirk	Associate Vice President for Administration
Dr. Stephanie Tully-Dartez	Associate VP for Workforce & Career Education
Dr. James Yates	Associate VP for Arts, Sciences, & Academic Support
Dr. James Bullock Dr. Derek Moore Mr. Carey Tucker Dr. W.T. Kirk Dr. Stephanie Tully-Dartez	Interim Vice President for Academic Affairs/Provost Vice President for Student Services Vice President for Finance & Administration Associate Vice President for Administration Associate VP for Workforce & Career Education

## SouthArk Foundation

Cynthia Reyna Director of Foundation

# **Board of Trustees**

Mr. Steve Cousins, Chair

Ms. Veronica Creer, Vice Chair Mr. José Covas Dr. Kermit Parks, Secretary Mr. Gary Griffis Ms. Kerri Brown Ms. Melissa Jerry Ms. Patty Cardin Ms. Tasha Sinclair

## **Academic Education**

Fall 2017

Headcount	1481	SSCH*	13,707
Full-Time Equivalency (ADHE)*	914	Full-Time	639 (43.2%)
Full-Time Equivalency (IPEDS)*	1142	Part-Time	842 (56.9%)
*on the 11th day of the term			
on the fire day of the term			
Spring 2018			
· · · · · · · · · · · · · · · · · · ·	1386	SSCH*	13,755 (includes FA OFF)
Spring 2018	1386 917	SSCH* Full-Time	13,755 (includes FA OFF) 546

## Demographic Fall 2016

Male	443 (29.9%)	African-American	31.8%
Female	1,038 (70.1%)	Caucasian	57.7%
Average Age (non-secondary)	27	Hispanic	5.5%
HS receiving College Credit	375	Other	5.0%

## Residency

Union County	66.24%	Ouachita County	3.8%
Ashley County	3.4%	Other Arkansas Counties	7.5%
Bradley County	3.6%	Louisiana	9.6%
Columbia County	5.6%	Other States	0.3%

Distance Learning	Courses	Sections	Enrollments	SSCH
Online	51	65	773	3.679
Hybrid	12	13	131	465
Online or Hybrid	63	78	904	4,144

<b>Dual Credit Courses</b>	Courses	Sections	Enrollments	SSCH
Concurrent	11	28	192	1554
Secondary Technical	28	53	174	1409
HS in other sections	-	-	60	365
Dual Credit Courses	39	81	426	3328

## Degrees/Certificates Awarded 2016-2017 (603 Total)

Certificates of Proficiency (CP)	245	Technical Certificates (TC)	167
Certificate of General Studies (CGS)	38	Associate Degrees (AAS, APMA, AS, AA, AAT)	153

## Continuing Education FY 2017

Basic Adult Education	Un	ion	Bradley
Students enrolled	48	37	112
Students served (including TABE testers)	1,2	238	205
English as Second Language Students	2	2	10
WAGE certificates issued (Workforce Alliance for Growth in the Econo	my)	18	32
Community Education	Corporate Ed	ucation	

Community Education		Corporate Education	
Students served	1108	Students served	2270
Classes conducted	57	Classes conducted	276

## SouthArk Library

38,563	Databases	112
552,038	Community Programs	85
28,720	Program Attendance	1821
	552,038	38,563 Databases 552,038 Community Programs 28,720 Program Attendance

## Employees (as of November 1, 2017)

Full Time	158	Part Time	92
Faculty	54	Adjunct Faculty	46
Classified	46	Extra-Help	46
Professional Non-Faculty	58	Student Workers	18
SSCHs taught by Full time Faculty	76.5%	Student/Faculty Ratio	15:1
Physical Plant & Facilities	Fall 2017		

٠.	., 5.00	iuiii u i	aomino	un 2017	

Buildings	29
Gross Sq. Footage	290,607

## 2017-2018 Tuition per Semester Credit Hour

Out-of-State: \$172 Out-of-District: \$96 In-District: \$83 Arkansas Rural Nursing Education Consortium (ARNEC)

In-State Registered Nursing: \$96 Out-of-State Registered Nursing: \$172

## VISION:

South Arkansas Community College will strive to be the leading resource for accessible education, workforce training, partnerships and economic development for our region.

## PURPOSES:

- 1. To provide an environment that fosters excellence in learning and teaching.
- To provide a university transfer program of high academic quality for students who plan to continue their education.
- To offer degree and certificate programs to develop or enhance occupational skills that prepare learners for a changing global economy.
- 4. To provide developmental courses to prepare students to do college level work.
- 5. To provide adult education and workforce development.
- 6. To provide comprehensive student services to enhance students' success.
- To promote civic involvement, cultural life, and economic development in the community.
- 8. To make education accessible through innovative instructional methods.

#### VALUES:

The college has identified six value statements that serve as guiding principles in fulfilling the Mission and Purposes.

### 1. Excellence in Education

We are committed to providing students access to a highly competent, innovative, and supportive faculty and staff; modern facilities equipped with current technology; and high quality academic and occupational programs.

## 2. Student Learning

We are committed to providing support, respect, and encouragement, thereby enabling students to achieve their educational goals and develop skills for lifelong learning.

## 3. Contribution to the Community

We strive to serve the academic, occupational, and enrichment needs of the community; enhance its quality of life; and support economic development in South Arkansas

#### 4. Quality of Work Environment

Recognizing that everyone contributes to the learning process, we value each member of our college community; foster respect, trust, and support among faculty, staff, and students; encourage responsible, creative risk-taking and innovation; and recognize and reward exceptional performance and integrity.

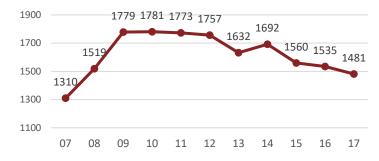
## 5. Respect for Diversity

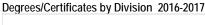
Believing that everyone should have an opportunity to learn and succeed, we value intellectual and cultural diversity in the classroom, in the workplace, and in the community.

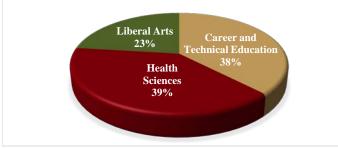
## 6. Commitment to Accountability

We are committed to continuous evaluation of our institution to address the needs of the present and to meet the challenges of the future.

## **Enrollment by Fall**







## **ENROLLMENT STATISTICS**

Fall	13/14	14/15	15/16	16/17	17/18	5 Yr Change
Headcount	1,632	1,693	1,560	1,535	1,481	-9.26%
Annual Change	-7.1%	3.7%	-7.9%	-1.5%	-3.5%	
Student Semester Credit Hours	14,961	15,762	13,939	13,536	13,707	-8.4%
Annual Change	-12.2%	+5.1%	-11.6%	-2.9%	+1.2%	

Race/Ethnicity	13/14	14/15	15/16	16/17	17/18
Black	665	635	557	491	471
	(40.8%)	(37.5%)	(35.7%)	(32.1%)	(31.8%)
White	895	977	893	905	854
	(54.8%)	(57.7%)	(57.2%)	(58.9%)	(57.7%)
Other	83	81	110	139	156
	(4.7%)	(4.8%)	(7.1%)	(9.0%)	(10.5%)

Gender	13/14	14/15	15/16	16/17	17/18
Male	437	464	454	482	443
	(26.8%)	(27.4%)	(29.1%)	(31.3%)	(29.9%)
Female	1,269	1,229	1,106	1,053	1,038
	(72.0%)	(72.6%)	(70.9%)	(68.6%)	(70.1%)

Attendance	13/14	14/15	14/15 15/16		17/18	
Full-time	717 (43.9%)	706 (41.7%)	623 (40.0%)	591 (38.5%)	639 (43.2%)	
Part-time	915 (56.1%)	987 (58.3%)	937 (60.1%)	944 (61.5%)	842 (56.9%)	

## First Time Students Remediation

Enrollment	13/14	14/15	15/16	16/17	17/18
Math	47.1%	58.3%	44.6%	40.9%	44.9%
Reading	60.0%	47.00/	38.4%	22.20/	20.40/
Writing *	67.7%	47.2%	38.4%	33.3%	28.4%
Accelerated Learning **			5.4%	6.2%	7.6%

<sup>\*</sup>A combined course for reading and writing was added in 14/15 academic year.

<sup>\*\*</sup>These students are enrolled in college level Composition and supplementary instruction.

	Concurrent Enrollment	13/14	14/15	15/16	16/17	17/18
	Unduplicated Enrollments	F 151 Sp 166	F 175 Sp 157	F 183 Sp 206	F 221 Sp 170	F 192 Sp 177
Ī	Total	317	332	389	391	369

Degrees/Certificates	12/13	13/14	14/15	15/16	16/17
Totals	798	728	668	773	603
Associates	185	167	167	185	153
Technical Certificates	295	286	240	338	213
Certificates of Proficiency	318	275	261	250	241

Degrees/Certificates by Program Group AY 17	CPs	TCs	AA/AAS
Computer Information Technology	7	2	2
Cosmetology	21	1	N/A
Education	N/A	1	4
Liberal Arts, General Studies	N/A	38	36
General Technology	N/A	N/A	8
Mechanics And Repairers (Automotive)	30	7	N/A
Process/Industrial Technology	16	7	8
Welding	126	5	N/A
Criminal Justice	22	N/A	8
Health Professions & Related Science	15	144	79
Business, Accounting, & Admin	4	8	8