

# FACT BOOK 2011-2012









Assembled by:
South Arkansas Community College
Office of Institutional Effectiveness and Research

### **Table of Contents**

Table of Contents
South Arkansas Community College Service Area
General Demographic
Chart 1: Population by County in the SouthArk Service Area
Table 1: Population by Age from the 2010 Census in the SouthArk Service Area
Chart 2: Distribution by Age for the SouthArk Service Area
Table 2: Population by Race from the 2010 Census Data for the SouthArk Service Area
Table 3: Hispanic Population from the 1990 and 2000 Census as well as the 2010 Census Data for the SouthArk Service Area
Table 4: Projected Population by County in the SouthArk Service Area
Chart 3: Projected Population by County in the SouthArk Service Area
Financial Demographic
Table 5: Median Household Income from 2007 Estimates for the SouthArk Service Area
Table 6: Median Household Income by Age for the SouthArk Service Area
Table 7:2009 National Median and Mean household income by degree level from the U.S. Census Bureau, Income, Poverty and Health Insurance Coverage in the United States: 2009, Current Population Reports, P60-238, and Detailed Tables Table FINC-01
Educational Demographic
Table 8: Estimated School Enrollment for the SouthArk Service Area
Table 9: Estimated Educational Attainment for the SouthArk Service Area (percentages given are those of the population aged 25 and older)
South Arkansas Community College
School Enrollment
Table 10: Individual Enrollments, SSCH, FTE for Fall 2011 and Spring 2012
Table 11: Classification of Individual Enrollments for Fall 2011 and Spring 2012
Chart 5: Spring 2012 Individual Enrollments by Classification
Table 12: Full-time and Part-Time Enrollment Status for Fall 2011 and Spring 2012
Table 13: Fall 2011 Ethnicity Profile of Individual Enrollments
Chart 6: Fall 2011 Individual Enrollments by Ethnicity
Table 14: Spring 2012 Ethnicity Profile of Individual Enrollments
Chart 7: Spring 2012 Individual Enrollments by Ethnicity
Table 15: County of Origin for Individual Enrollments in Fall 2011 and Spring 2012
Chart 8: Fall 2011 Individual Enrollments by County of Origin
Table 16: Age Profile of Individual Enrollments for Fall2011 and Spring 2012
Table 17: Fall 2011 and Spring 2012 Individual Enrollments Matriculation Within Two Years of Graduating High School

Table 18: Single Parent Status for Fall 2011 and Spring 2012	11
Table 19: Marital Status for Individual Enrollments in Fall 2011 and Spring 2012 (Students were not required to answer this ques	,
Table 20: Fall 2011 and Spring 2012 Individual Enrollments Reporting First Generation Status (Students were not required to ansthis question)	
Table 21: Primary Reason for Enrollment as Self-Reported by All Individual Enrollments for Fall 2011 and Spring 2012	12
Division Statistics	13
Table 22: Individual Enrollments by Declared Major for Fall 2011	13
Table 23: Student Semester Credit Hours and Full-Time Enrollments by Course Type for Fall 2011	14
Chart 9: Fall 2011 Individual Enrollments' Degree Intent as Determined by their Declared Major	15
Chart 10: Fall 2011 Student Semester Credit Hours by Division	15
Chart 11: 2010-2011 School Year Degrees Awarded by Division	16
Adult Basic Education, Corporate and Community Education, and Career Pathways	17
Table 25:2010-2011 Adult Basic Education Participation	17
Table 26: 2010-2011 Corporate and Community Enrollments	17
Table 27: 2010-2011 Career Pathways Enrollments and Degrees Awarded	18
Longitudinal Data	19
Table 28: Ethnicity Profile for Individual Enrollments from Fall 2006 to Fall 2011	19
Table 29: Retention Rates from Fall to Fall (1 year) for Fall 2007 to Fall 2010 as Reported by ADHE	19
Institutional Information	20
Table 31: Financial Aid Awards by Type	20
Chart 12: Employment Status by Gender as of November 2011 using the IPEDS definitions for each employment category	20
Table 32: Revenues and Expenses for the 10-11 Fiscal Year	21

# **South Arkansas Community College Service Area**

### **General Demographic**

Regional population (Chart 1) and demographic information (Table 1, Table 2, Chart 2, Table 3) was collected from the 2010 census data.

Chart 1: Population by County in the SouthArk Service Area

### **Population by County**

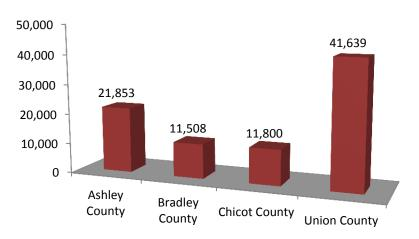


Table 1: Population by Age from the 2010 Census in the SouthArk Service Area

Population by Age	Ashley Co	ounty	nty Bradley County		<b>Chicot County</b>		Union County		Service Area		AR	U.S.
by Age	#	%	#	%	#	%	#	%	#	%	%	%
14 or younger	4,362	20.0	2,232	19.4	2,269	19.2	8,266	19.9	17,129	19.7	20.3	19.8
15-24	2,718	12.4	1,476	12.8	1,427	12.1	5,024	12.1	10,645	12.3	13.8	14.1
25-44	5,181	23.7	2,714	23.6	2,622	22.2	10,065	24.2	20,582	23.7	25.4	26.6
45-64	6,048	27.7	3,045	26.5	3,333	28.2	11,803	28.3	24,229	27.9	26.0	26.4
65+	3,544	16.2	2,041	17.7	2,149	18.2	6,481	15.6	14,215	16.4	14.4	13.0
Total Population	21,853		11,508		11,800		41,639		86,800			

Chart 2: Distribution by Age for the SouthArk Service Area

## **Age Distribution**

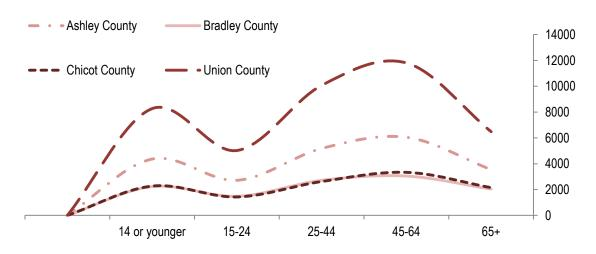


Table 2: Population by Race from the 2010 Census Data for the SouthArk Service Area

Population by Race	Ashley County		Bradley County		Chicot County		Union County		Service Area		Arkansas	
	#	%	#	%	#	%	#	%	#	%	#	%
White/Caucasian	15,307	69.2	7,161	61.5	5,057	41.8	27,082	64.2	54,607	62.0	2,253,875	78.6
African-American	5739	25.9	3,377	29.0	6,615	54.7	13,823	32.8	29,554	33.6	445,197	15.5
American Indian/ Alaskan Native	57	0.3	143	1.2	0	0.0	115	0.3	315	0.4	19,192	0.7
Asian	20	0.1	0	0.0	32	0.3	270	0.6	322	0.4	33,327	1.2
Other	1,003	4.5	957	8.2	398	3.3	890	2.1	3,248	3.7	116,960	4.1
Total	22,126		11,638		12,102		42,180		88,046		2,868,551	

The Hispanic population has been presented separately from the race data because the Hispanic ethnic group is presented as a subpopulation of each of the racial categories.

Table 3: Hispanic Population from the 1990 and 2000 Census as well as the 2010 Census Data for the SouthArk Service Area

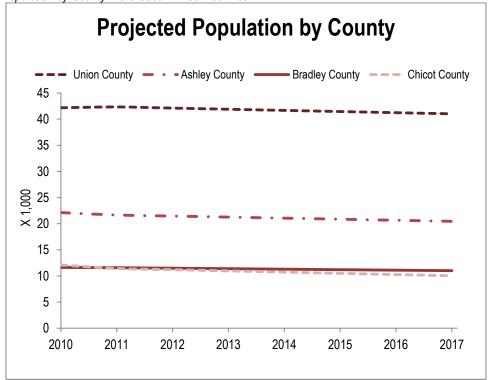
Hispanic Population	19	90	20	00	2010		
	#	%	#	%	#	%	
Ashley County	220	0.9	776	3.2	1,069	4.9	
Bradley County	191 1.6		1,040	8.3	1,516	13.2	
Chicot County	159	1.0	407	2.9	542	4.6	
Union County	222	0.5	520	1.1	1,460	3.5	
Arkansas	19,876	0.8	86,866	3.2	186,050	6.4	

Projected populations (*Table 4, Chart 3*) were determined using the linear models developed from the county population estimates from 1990 to 2010. Some values were eliminated as outliers and the data, equations, and R values can be found in Appendix A.

Table 4: Projected Population by County in the SouthArk Service Area

	2011	2012	2013	2014	2015	2016	2017
Ashley County	21,666	21,465	21,263	21,062	20,860	20,658	20,457
Bradley County	11,584	11,489	11,395	11,301	11,206	11,112	11,018
Chicot County	11,437	11,204	10,972	10,739	10,507	10,274	10,042
Union County	42,333	42,113	41,894	41,674	41,455	41,236	41,016

Chart 3: Projected Population by County in the SouthArk Service Area



#### **Financial Demographic**

Financial demographic information (Table 5, Table 6) was collected from the 2010 census data.

Table 5: Median Household Income from 2007 Estimates for the SouthArk Service Area

	Union County	Ashley County	Bradley County	Chicot County	Service Area	Arkansas	U.S.
2007 Median Household Income	\$36,464	\$34,934	\$29,908	\$21,676	\$30,746	\$39,267	\$51,914

Table 6: Median Household Income by Age for the SouthArk Service Area

2008 Median Household Income by Age	Union County	Ashley County	Bradley County	Chicot County	Service Area	Arkansas	U.S.
Median Household Income	\$36,464	\$34,934	\$29,908	\$21,676	\$30,746	\$39,267	\$51,914
Householder under 25	\$14,588	\$20,192	\$20,667	\$13,922	\$17,342	\$21,820	\$26,465
Householder under 25-44	\$45,622	\$44,263	\$32,331	\$22,651	\$36,217	\$44,551	\$57,132
Householder under 45-64	\$45,527	\$41,250	\$33,365	\$26,724	\$36,717	\$47,141	\$63,398
Householder 65 and older	\$26,384	\$24,432	\$24,390	\$19,563	\$23,692	\$28,155	\$33,906

Table 7:2009 National Median and Mean household income by degree level from the U.S. Census Bureau, Income, Poverty and Health Insurance Coverage in the United States: 2009, Current Population Reports, P60-238, and Detailed Tables -- Table FINC-01

	Median Income	Mean Income
All families, total	\$60,088	\$78,538
Less than 9th grade	\$27,114	\$36,450
9th to 12th grade (no diploma)	\$31,119	\$40,005
High school graduate (includes equivalency)	\$48,637	\$59,567
Some college, no degree	\$58,258	\$70,547
Associate degree	\$65,248	\$76,601
Bachelor's degree or more	\$99,707	\$121,749
Bachelor's degree	\$90,530	\$109,065
Master's degree	\$106,931	\$130,876
Professional degree	\$150,795	\$188,930
Doctoral degree	\$135,681	\$160,498

### **Educational Demographic**

Educational demographic information ( *Table* 9, *Table* 9) was collected from the 2010 census data.

Table 8: Estimated School Enrollment for the SouthArk Service Area

2010 Estimated School Enrollment	Ashley County		Bradley County		Chicot County		Union County		Service Area		AR	U.S.
	#	%	#	%	#	%	#	%	#	%	%	%
Population 3 yrs and over enrolled in school	5,3	373	2,5	39	2,6	53	9,9	937	20,	502		
Preschool and kindergarten	525	9.8	213	8.4	218	8.2	916	9.2	1,872	9.1	6.9	6.1
Grades 1-12	4,206	78.3	2,028	79.9	2,139	80.6	7,399	74.5	15,772	76.9	69.3	67.0
College/undergrad	579	10.8	187	7.4	225	8.5	1,418	14.3	2,409	11.8	20.6	22.2
Graduate, professional school	63	1.2	111	4.4	71	2.7	204	2.1	449	2.2	3.2	4.8

Table 9: Estimated Educational Attainment for the SouthArk Service Area (percentages given are those of the population aged 25 and older)

2010 Estimated Educational Attainment Population 25 years and over	Union County	Ashley County	Bradley County	Chicot County	Service Area	Arkansas	U.S.
No Diploma	18.7	18.9	30.6	30.8	24.8	18.1	14.9
High School Grad/GED	36.6	45.0	39.7	40.6	40.5	35.3	29.0
Some College/ Associates' Degree	28.6	22.4	17.0	16.0	21.0	27.4	28.1
Bachelor's Degree	11.3	10.3	9.1	7.8	9.6	12.8	17.6
Master's, Professional, or Doctorate	4.8	3.4	3.6	4.8	4.2	6.4	10.3

#### **South Arkansas Community College**

#### **School Enrollment**

Individual enrollments (*Table 10*) were identified from the snapshot file of the data collected via the internal database, POISE, for the listed terms on the 11th day of classes. The student semester credit hours (SSCH) count and full-time enrollment (FTE) presented (*Table 10*) are based on the corrections provided by the Arkansas Department of Higher Education (ADHE) which can include the removal of undocumented students and classes beginning after the 11th day of the term. Additional credit hours seen in later charts reflect these off schedule classes. Full-time status is defined by ADHE as a 15 hour or more credit load while the national Integrated Postsecondary Education Data System (IPEDS) uses a 12 hour minimum.

Table 10: Individual Enrollments, SSCH, FTE for Fall 2011 and Spring 2012

Individual Enrollments	Fall '11	Spring '12
Headcount	1,773	1,777
SSCH	17,048	16,978
FTE (IPEDS)	1,421	1,415
FTE (ADHE)	1,137	1,132

Individual enrollment classifications (Table 11, Chart 4, Chart 5) are defined by ADHE as follows:

- First-time entering undergraduate student- a student entering any college for the first time ever
- Other first year student- student who entered the college in a prior term but has not completed enough courses to be considered a sophomore and who is not a first-time entering undergraduate student
- Entering undergraduate transfer student- an undergraduate student entering the institution for the first time with credit courses attempted or completed at another institution
- Continuing student (sophomore)- a student who was previously enrolled at the college during the previous regular academic term and has completed a year's worth of courses
- High School Student- A student who has not received a high school diploma or GED but is enrolled in college-level courses
- Unclassified Pre-Baccalaureate- As phrased
- Unclassified Post-Baccalaureate- As phrased

Table 11: Classification of Individual Enrollments for Fall 2011 and Spring 2012

Classification	Fall '	11	Spring '12	
Classification	#	%	#	%
Sophomore	1,088	61.4%	1,255	70.6%
First Time	252	14.2%	109	6.1%
High School	266	15.0%	249	14.0%
Other First Year	12	0.7%	9	0.5%
Transfer Student	131	7.4%	136	7.7%
Unclassified Post-Baccalaureate	1	0.1%	1	0.1%
Unclassified Pre-Baccalaureate	23	1.3%	18	1.0%
Grand Total	1,773		1,777	

Chart 4: Fall 2011 Individual Enrollments by Classification

### **Classification Fall 2011**

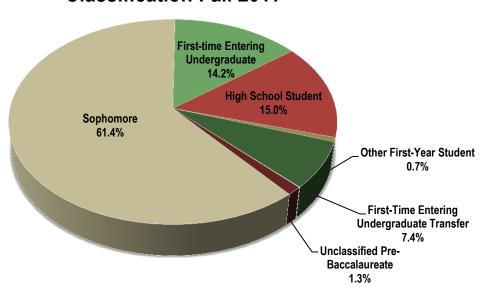
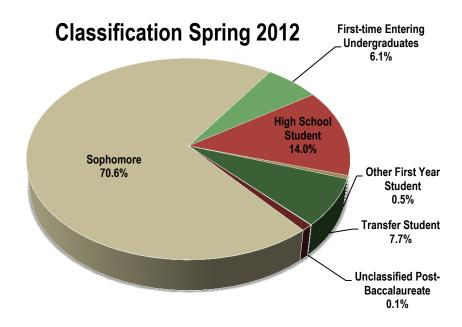


Chart 5: Spring 2012 Individual Enrollments by Classification



The Fall and Spring values for full-time and part-time students (*Table 12*) are based on the IPEDS definition of 12 hours.

Table 12: Full-time and Part-Time Enrollment Status for Fall 2011 and Spring 2012

Enrollment	Fall '11		Spring	<b>j '12</b>
Status	#	%	#	%
Full-Time	859	48.4	805	45.3
Part-Time	914	51.6	972	54.7

#### **School Enrollment Demographic**

At this time, ADHE and IPEDS reporting combines self-reported ethnicity and race. Whenever race or ethnicity is referred to in the context of the enrolled population, they will be considered interchangeable.

Table 13: Fall 2011 Ethnicity Profile of Individual Enrollments

Ethnicity of	Male		Female		Total	
Individual Enrollments	#	%	#	%	#	%
Asian	3	0.2	3	0.2	6	0.3
Hispanic	23	1.3	25	1.4	48	2.7
American Indian	1	0.1	4	0.2	5	0.3
African-American	133	7.5	557	31.4	690	38.9
Caucasian	329	18.6	678	38.2	1,007	56.8
Unknown	6	0.3	11	0.6	17	1.0
Total	495	27.9	1278	72.1	1773	

Chart 6: Fall 2011 Individual Enrollments by Ethnicity

### **Enrollment By Ethnicity Fall 2011**

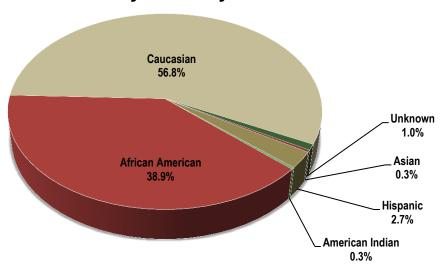
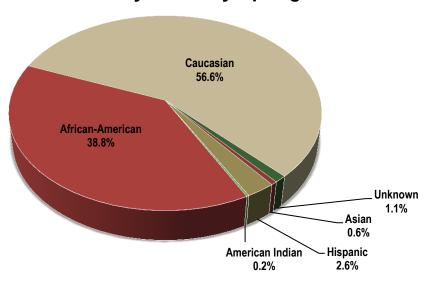


Table 14: Spring 2012 Ethnicity Profile of Individual Enrollments

Ethnicity of	Male		Female		Total	
Individual Enrollments	#	%	#	%	#	%
Asian	6	0.3	4	0.2	10	0.6
Hispanic	24	1.4	23	1.3	47	2.6
American Indian	1	0.1	3	0.2	4	0.2
African-American	139	7.8	551	31.0	690	38.8
Caucasian	320	18.0	686	38.6	1006	56.6
Unknown	9	0.5	11	0.6	20	1.1
Total	499	28.1	1278	71.9	1777	100.0

Chart 7: Spring 2012 Individual Enrollments by Ethnicity

# **Enrollment By Ethnicity Spring 2012**



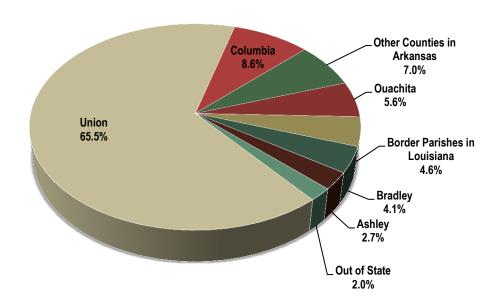
While SouthArk's service area is defined as Ashley, Bradley, Chicot, and Union counties, a number of students are from outside of these regions as can be seen (*Table 15, Chart 3*).

Table 15: County of Origin for Individual Enrollments in Fall 2011 and Spring 2012

County of Origin	Fal	l '11	Spring '12	
County of Origin	#	%	#	%
Union	1,161	65.5	1,132	63.7
Columbia	152	8.6	165	9.3
Other Counties in Arkansas	124	7.0	137	7.7
Ouachita	99	5.6	97	5.5
Border Parishes in Louisiana	81	4.6	79	4.4
Bradley	72	4.1	79	4.4
Ashley	48	2.7	46	2.6
Out of State	36	2.0	42	2.4
Total	1,773		1,777	

Chart 8: Fall 2011 Individual Enrollments by County of Origin

## **Enrollment By County Fall 2011**



Age is determined on the 11<sup>th</sup> day count using the date of birth. Age is always rounded down to the whole number for internal reporting.

Table 16: Age Profile of Individual Enrollments for Fall2011 and Spring 2012

Voars of Ago		l '11	Spring	g <b>'</b> 12
Years of Age	#	%	#	%
under 16	3	0.2	1	0.1
16 -17	184	10.4	125	7.0
18 - 22	629	35.5	643	36.2
23 - 25	230	13.0	255	14.4
26 - 30	202	11.4	207	11.6
31 - 40	317	17.9	305	17.2
41 - 50	143	8.1	180	10.1
51 - 60	47	2.7	51	2.9
60 +	18	1.0	10	0.6
Total	1,773		1,777	

Matriculation within two years of graduating high school was determined by high school graduation date and initial term for all individual enrollments in Fall 2011 and Spring 2012.

Table 17: Fall 2011 and Spring 2012 Individual Enrollments Matriculation Within Two Years of Graduating High School

Matriculation within a year of	Fall '11		Spring '12	
HS Graduation	#	%	#	%
Yes	310	17.5	306	17.2
No	1,463	82.5	1,471	82.8
Total	1,773		1,777	

Students are given the opportunity to self-report the following information: marital status (*Table 19*), first generation (*Table 20*), and reason for enrollment (*Table 21*). Single parent status (*Table 18*) is also self-reported but required by the state.

Table 18: Single Parent Status for Fall 2011 and Spring 2012

Single Parent	Fall	<b>'11</b>	Spring	Spring '12		
Sillyle Falelit	# %		# %		#	%
Yes	397	22.4	451	25.4		
No	1376	77.6	1326	74.6		
Total	1,773		1,777			

Table 19: Marital Status for Individual Enrollments in Fall 2011 and Spring 2012 (Students were not required to answer this question)

Marital Status	Fall '1	1	Spring '12	
ivialital Status	#	%	#	%
Single	807	45.5	824	46.4
Married	272	15.3	267	15.0
No Answer	694	39.1	686	38.6
Total	1,773		1,777	

First generation students are defined as those who self-report that neither parent has a bachelor's degree or higher.

Table 20: Fall 2011 and Spring 2012 Individual Enrollments Reporting First Generation Status (Students were not required to answer this question)

First Generation Student	Fal	Fall '11		ıg '12
First Generation Student	#	%	#	%
Yes	740	41.7	786	44.2
No	296	16.7	360	20.3
No Response	737	41.6	631	35.5
Total	1,773		1,777	

Table 21: Primary Reason for Enrollment as Self-Reported by All Individual Enrollments for Fall 2011 and Spring 2012

Reason for Enrollment	Fall	'11	Spring '12	
Reason for Enforment	#	%	#	%
Explore educational opportunities	155	8.7	162	9.1
Complete coursework for concurrent enrollment	288	16.2	276	15.5
Personal enrichment	9	0.5	4	0.2
Acquire or maintain licensure	127	7.2	122	6.9
Obtain or improve job skills	4	0.2	6	0.3
Complete coursework toward a degree at another institution	170	9.6	180	10.1
Complete coursework toward a degree at SouthArk	1017	57.4	1023	57.6
Unknown	3	0.2	4	0.2
Total	1,773		1,777	

#### **Division Statistics**

Declared majors are not necessarily reflective of program enrollment or of final degree earned. Students not seeking financial aid are not required to declare a major.

Table 22: Individual Enrollments by Declared Major for Fall 2011

Degree: Certificates of Proficiency				
Major	Individual Enrollments			
Automotive Diagnostics	11			
Automotive Maintenance	1			
Administrative Assistant	0			
Certified Nursing Assistance	4			
Criminal Justice/ Law Enforcement	3			
Early Childhood Education	1			
Emergency Medical Tech Ambulance 1				
Industrial Controls 0				
Cosmetology	14			
Welding	15			
Certificate of Proficiency Total 50				

Degree: Technical Certificates			
Major Individual Enrollmo			
Accounting	8		
Automotive Service Tech.	28		
Business-General	8		
Business-Office Tech.	2		
Computer Information Tech. Application	2		
Computer/Network Installation	5		
Cosmetology	34		
Early Childhood Education	3		
Emergency Medical Tech Ambulance	13		
General Studies	4		
Health Information Tech Coding	16		
Health Information Tech Transcription	1		
Industrial Equipment Maintenance Tech.	7		
Practical Nursing	173		
Welding	26		
Technical Certificate Total 330			

Degree: Associate of Applied Science			
Major	Individual Enrollments		
Business - General	50		
Business - Mid-Management	5		
Business – Office Tech.	21		
Computer Information Tech.	22		
Criminal Justice	65		
Early Childhood Education	50		
Emergency Medical TechParamedic	11		
General Tech.	30		
Medical Lab Tech.	23		
Occupational Therapy Assistant	74		
Physical Therapist Assistant 146			
Radiologic Tech.	70		
Registered Nurse	221		
Respiratory Therapy	20		
Surgical Tech.	74		
Associate of Applied Science Total 833			

Degree: Associate of Arts			
Major Individual Enrollment			
Business	41		
Health and Natural Science 86			
Liberal Arts	151		
Teaching	56		
Undecided/ General Studies 23			
Associate of Arts Total	301		

SSCH has been calculated by multiplying the credit hours of the course by the total student enrollment. FTE (IPEDS) is the total number of credit hours divided by 12.

Table 23: Student Semester Credit Hours and Full-Time Enrollments by Course Type for Fall 2011

Department         SSCH         FTE           Accounting         90         7.5           Administrative Assistant Technology         219         18.3           Art         285         23.8           Automotive Service Technology         208         17.3           Basic Studies         2,166         180.5           Biology         1,664         138.7           Business         132         11.0           Chemistry         60         5.0           Computer Science         936         78.0           Cosmetology         253         21.1           Criminal Justice         261         21.8           Early Childhood Education         108         9.0           Education         249         20.8           Emergency Medical Technology         325         27.1           English         1,176         98.0           Entrepreneurship         72         6.0           Geography         78         6.5           Health Education         123         10.3           Health Science         88         7.3           History         636         53.0           Industrial Equipment Maintenance <t< th=""><th>ealt Hours and Full-Time Enrollments by Course 1</th><th></th><th></th></t<>	ealt Hours and Full-Time Enrollments by Course 1		
Administrative Assistant Technology         219         18.3           Art         285         23.8           Automotive Service Technology         208         17.3           Basic Studies         2,166         180.5           Biology         1,664         138.7           Business         132         11.0           Chemistry         60         5.0           Computer Science         936         78.0           Cosmetology         253         21.1           Criminal Justice         261         21.8           Early Childhood Education         108         9.0           Economics         108         9.0           Education         249         20.8           Emergency Medical Technology         325         27.1           English         1,176         98.0           Entrepreneurship         72         6.0           Geography         78         6.5           Health Education         123         10.3           Health Information Technology         650         54.2           Health Science         88         7.3           History         636         53.0           Industrial Equipment Maintena			
Art         285         23.8           Automotive Service Technology         208         17.3           Basic Studies         2,166         180.5           Biology         1,664         138.7           Business         132         11.0           Chemistry         60         5.0           Computer Science         936         78.0           Cosmetology         253         21.1           Criminal Justice         261         21.8           Early Childhood Education         108         9.0           Economics         108         9.0           Education         249         20.8           Emergency Medical Technology         325         27.1           English         1,176         98.0           Entrepreneurship         72         6.0           Geography         78         6.5           Health Education         123         10.3           Health Science         88         7.3           History         636         53.0           Industrial Equipment Maintenance         114         9.5           Management         90         7.5           Mathematics         495         41.3			
Automotive Service Technology   208   17.3	<b>-</b>		
Basic Studies         2,166         180.5           Biology         1,664         138.7           Business         132         11.0           Chemistry         60         5.0           Computer Science         936         78.0           Cosmetology         253         21.1           Criminal Justice         261         21.8           Early Childhood Education         108         9.0           Economics         108         9.0           Ecunomics         108         9.0           Emergency Medical Technology         325         27.1           English         1,176         98.0           Entrepreneurship         72         6.0           Geography         78         6.5           Health Information Technology         650         54.2			
Biology         1,664         138.7           Business         132         11.0           Chemistry         60         5.0           Computer Science         936         78.0           Cosmetology         253         21.1           Criminal Justice         261         21.8           Early Childhood Education         108         9.0           Economics         108         9.0           Education         249         20.8           Emergency Medical Technology         325         27.1           English         1,176         98.0           Entrepreneurship         72         6.0           Geography         78         6.5           Health Education         123         10.3           Health Information Technology         650         54.2           Health Science         88         7.3           History         636         53.0           Industrial Equipment Maintenance         114         9.5           Management         90         7.5           Mathematics         495         41.3           Medical Laboratory Sciences         264         22.0           Microbiology         124 </th <th>Automotive Service Technology</th> <th>208</th> <th>17.3</th>	Automotive Service Technology	208	17.3
Business	Basic Studies	2,166	180.5
Chemistry         60         5.0           Computer Science         936         78.0           Cosmetology         253         21.1           Criminal Justice         261         21.8           Early Childhood Education         108         9.0           Economics         108         9.0           Education         249         20.8           Emergency Medical Technology         325         27.1           English         1,176         98.0           Entrepreneurship         72         6.0           Geography         78         6.5           Health Education         123         10.3           Health Science         88         7.3           History         636         53.0           Industrial Equipment Maintenance         114         9.5           Management         90         7.5           Mathematics         495         41.3           Medical Laboratory Sciences         264         22.0           Microbiology         124         10.3           Music         79         6.6           Nursing Assistant         78         6.5           Occupational Therapy Assistant         246<	Biology	1,664	138.7
Computer Science         936         78.0           Cosmetology         253         21.1           Criminal Justice         261         21.8           Early Childhood Education         108         9.0           Economics         108         9.0           Education         249         20.8           Emergency Medical Technology         325         27.1           English         1,176         98.0           Entrepreneurship         72         6.0           Geography         78         6.5           Health Education         123         10.3           Health Information Technology         650         54.2           Health Science         88         7.3           History         636         53.0           Industrial Equipment Maintenance         114         9.5           Management         90         7.5           Mathematics         495         41.3           Medical Laboratory Sciences         264         22.0           Microbiology         124         10.3           Music         79         6.6           Nursing Assistant         78         6.5           Occupational Therapy Assistant	Business	132	11.0
Computer Science         936         78.0           Cosmetology         253         21.1           Criminal Justice         261         21.8           Early Childhood Education         108         9.0           Economics         108         9.0           Education         249         20.8           Emergency Medical Technology         325         27.1           English         1,176         98.0           Entrepreneurship         72         6.0           Geography         78         6.5           Health Education         123         10.3           Health Science         88         7.3           History         636         53.0           Industrial Equipment Maintenance         114         9.5           Management         90         7.5           Mathematics         495         41.3           Medical Laboratory Sciences         264         22.0           Microbiology         124         10.3           Mussic         79         6.6           Nursing Assistant         78         6.5           Occupational Therapy Assistant         246         20.5           Phylical Education	Chemistry	60	5.0
Cosmetology         253         21.1           Criminal Justice         261         21.8           Early Childhood Education         108         9.0           Economics         108         9.0           Education         249         20.8           Emergency Medical Technology         325         27.1           English         1,176         98.0           Entrepreneurship         72         6.0           Geography         78         6.5           Health Education         123         10.3           Health Science         88         7.3           History         636         53.0           Industrial Equipment Maintenance         114         9.5           Management         90         7.5           Mathematics         495         41.3           Medical Laboratory Sciences         264         22.0           Microbiology         124         10.3           Music         79         6.6           Nursing Assistant         78         6.5           Occupational Therapy Assistant         76         6.3           Physical Education         76         6.3           Physical Science         <		936	78.0
Criminal Justice         261         21.8           Early Childhood Education         108         9.0           Economics         108         9.0           Education         249         20.8           Emergency Medical Technology         325         27.1           English         1,176         98.0           Entrepreneurship         72         6.0           Geography         78         6.5           Health Education         123         10.3           Health Information Technology         650         54.2           Health Science         88         7.3           History         636         53.0           Industrial Equipment Maintenance         114         9.5           Management         90         7.5           Mathematics         495         41.3           Medical Laboratory Sciences         264         22.0           Microbiology         124         10.3           Music         79         6.6           Nursing Assistant         78         6.5           Occupational Therapy Assistant         76         6.3           Physical Education         76         6.3           Physical Ther		253	21.1
Early Childhood Education         108         9.0           Economics         108         9.0           Education         249         20.8           Emergency Medical Technology         325         27.1           English         1,176         98.0           Entrepreneurship         72         6.0           Geography         78         6.5           Health Education         123         10.3           Health Information Technology         650         54.2           Health Science         88         7.3           History         636         53.0           Industrial Equipment Maintenance         114         9.5           Management         90         7.5           Mathematics         495         41.3           Medical Laboratory Sciences         264         22.0           Microbiology         124         10.3           Music         79         6.6           Nursing Assistant         78         6.5           Occupational Therapy Assistant         246         20.5           Physical Education         76         6.3           Physical Therapist Assistant         300         25.0 <th< th=""><th></th><th></th><th>21.8</th></th<>			21.8
Economics         108         9.0           Education         249         20.8           Emergency Medical Technology         325         27.1           English         1,176         98.0           Entrepreneurship         72         6.0           Geography         78         6.5           Health Education         123         10.3           Health Information Technology         650         54.2           Health Science         88         7.3           History         636         53.0           Industrial Equipment Maintenance         114         9.5           Management         90         7.5           Mathematics         495         41.3           Medical Laboratory Sciences         264         22.0           Microbiology         124         10.3           Music         79         6.6           Nursing Assistant         78         6.5           Occupational Therapy Assistant         246         20.5           Philosophy         93         7.8           Physical Education         76         6.3           Physical Therapist Assistant         300         25.0           Political Scien			
Education         249         20.8           Emergency Medical Technology         325         27.1           English         1,176         98.0           Entrepreneurship         72         6.0           Geography         78         6.5           Health Education         123         10.3           Health Information Technology         650         54.2           Health Science         88         7.3           History         636         53.0           Industrial Equipment Maintenance         114         9.5           Management         90         7.5           Mathematics         495         41.3           Medical Laboratory Sciences         264         22.0           Microbiology         124         10.3           Music         79         6.6           Nursing Assistant         78         6.5           Occupational Therapy Assistant         246         20.5           Philosophy         93         7.8           Physical Education         76         6.3           Physical Therapist Assistant         300         25.0           Political Science         201         16.8           Practi			
Emergency Medical Technology         325         27.1           English         1,176         98.0           Entrepreneurship         72         6.0           Geography         78         6.5           Health Education         123         10.3           Health Information Technology         650         54.2           Health Science         88         7.3           History         636         53.0           Industrial Equipment Maintenance         114         9.5           Management         90         7.5           Mathematics         495         41.3           Medical Laboratory Sciences         264         22.0           Microbiology         124         10.3           Music         79         6.6           Nursing Assistant         78         6.5           Occupational Therapy Assistant         246         20.5           Philosophy         93         7.8           Physical Education         76         6.3           Physical Therapist Assistant         300         25.0           Political Science         201         16.8           Practical Nursing         1,196         99.7			
English         1,176         98.0           Entrepreneurship         72         6.0           Geography         78         6.5           Health Education         123         10.3           Health Information Technology         650         54.2           Health Science         88         7.3           History         636         53.0           Industrial Equipment Maintenance         114         9.5           Management         90         7.5           Mathematics         495         41.3           Medical Laboratory Sciences         264         22.0           Microbiology         124         10.3           Music         79         6.6           Nursing Assistant         78         6.5           Occupational Therapy Assistant         246         20.5           Philosophy         93         7.8           Physical Education         76         6.3           Physical Science         200         16.7           Physical Therapist Assistant         300         25.0           Political Science         201         16.8           Practical Nursing         1,196         99.7           Process			
Entrepreneurship         72         6.0           Geography         78         6.5           Health Education         123         10.3           Health Information Technology         650         54.2           Health Science         88         7.3           History         636         53.0           Industrial Equipment Maintenance         114         9.5           Management         90         7.5           Mathematics         495         41.3           Medical Laboratory Sciences         264         22.0           Microbiology         124         10.3           Music         79         6.6           Nursing Assistant         78         6.5           Occupational Therapy Assistant         246         20.5           Physical Education         76         6.3           Physical Science         200         16.7           Physical Therapist Assistant         300         25.0           Political Science         201         16.8           Practical Nursing         1,196         99.7           Process Technology         27         2.3           Registered Nursing         510         42.5			
Geography         78         6.5           Health Education         123         10.3           Health Information Technology         650         54.2           Health Science         88         7.3           History         636         53.0           Industrial Equipment Maintenance         114         9.5           Management         90         7.5           Mathematics         495         41.3           Medical Laboratory Sciences         264         22.0           Microbiology         124         10.3           Music         79         6.6           Nursing Assistant         78         6.5           Occupational Therapy Assistant         246         20.5           Philosophy         93         7.8           Physical Education         76         6.3           Physical Therapist Assistant         300         25.0           Political Science         201         16.8           Practical Nursing         1,196         99.7           Process Technology         27         2.3           Psychology         894         74.5           Radiological Technology         280         23.3 <t< th=""><th></th><th></th><th></th></t<>			
Health Education         123         10.3           Health Information Technology         650         54.2           Health Science         88         7.3           History         636         53.0           Industrial Equipment Maintenance         114         9.5           Management         90         7.5           Mathematics         495         41.3           Medical Laboratory Sciences         264         22.0           Microbiology         124         10.3           Music         79         6.6           Nursing Assistant         78         6.5           Occupational Therapy Assistant         246         20.5           Philosophy         93         7.8           Physical Education         76         6.3           Physical Science         200         16.7           Physical Therapist Assistant         300         25.0           Political Science         201         16.8           Practical Nursing         1,196         99.7           Process Technology         27         2.3           Psychology         894         74.5           Respiratory Therapy Assistant         162         13.5	<u> </u>		
Health Information Technology         650         54.2           Health Science         88         7.3           History         636         53.0           Industrial Equipment Maintenance         114         9.5           Management         90         7.5           Mathematics         495         41.3           Medical Laboratory Sciences         264         22.0           Microbiology         124         10.3           Music         79         6.6           Nursing Assistant         78         6.5           Occupational Therapy Assistant         246         20.5           Philosophy         93         7.8           Physical Education         76         6.3           Physical Therapist Assistant         300         25.0           Political Science         200         16.7           Physical Therapist Assistant         300         25.0           Political Science         201         16.8           Practical Nursing         1,196         99.7           Process Technology         27         2.3           Registered Nursing         510         42.5           Respiratory Therapy Assistant         162         13.			
Health Science         88         7.3           History         636         53.0           Industrial Equipment Maintenance         114         9.5           Management         90         7.5           Mathematics         495         41.3           Medical Laboratory Sciences         264         22.0           Microbiology         124         10.3           Music         79         6.6           Nursing Assistant         78         6.5           Occupational Therapy Assistant         246         20.5           Philosophy         93         7.8           Physical Education         76         6.3           Physical Science         200         16.7           Physical Therapist Assistant         300         25.0           Political Science         201         16.8           Practical Nursing         1,196         99.7           Process Technology         27         2.3           Psychology         894         74.5           Radiological Technology         280         23.3           Registered Nursing         510         42.5           Respiratory Therapy Assistant         162         13.5			
History         636         53.0           Industrial Equipment Maintenance         114         9.5           Management         90         7.5           Mathematics         495         41.3           Medical Laboratory Sciences         264         22.0           Microbiology         124         10.3           Music         79         6.6           Nursing Assistant         78         6.5           Occupational Therapy Assistant         246         20.5           Philosophy         93         7.8           Physical Education         76         6.3           Physical Science         200         16.7           Physical Therapist Assistant         300         25.0           Political Science         201         16.8           Practical Nursing         1,196         99.7           Process Technology         27         2.3           Psychology         894         74.5           Radiological Technology         280         23.3           Registered Nursing         510         42.5           Respiratory Therapy Assistant         162         13.5           Sociology         132         11.0	<del></del>		
Industrial Equipment Maintenance         114         9.5           Management         90         7.5           Mathematics         495         41.3           Medical Laboratory Sciences         264         22.0           Microbiology         124         10.3           Music         79         6.6           Nursing Assistant         78         6.5           Occupational Therapy Assistant         246         20.5           Philosophy         93         7.8           Physical Education         76         6.3           Physical Science         200         16.7           Physical Therapist Assistant         300         25.0           Political Science         201         16.8           Practical Nursing         1,196         99.7           Process Technology         27         2.3           Psychology         894         74.5           Radiological Technology         280         23.3           Registered Nursing         510         42.5           Respiratory Therapy Assistant         162         13.5           Sociology         132         11.0           SouthArk Success         672         56.0			
Management         90         7.5           Mathematics         495         41.3           Medical Laboratory Sciences         264         22.0           Microbiology         124         10.3           Music         79         6.6           Nursing Assistant         78         6.5           Occupational Therapy Assistant         246         20.5           Philosophy         93         7.8           Physical Education         76         6.3           Physical Science         200         16.7           Physical Therapist Assistant         300         25.0           Political Science         201         16.8           Practical Nursing         1,196         99.7           Process Technology         27         2.3           Psychology         894         74.5           Radiological Technology         280         23.3           Registered Nursing         510         42.5           Respiratory Therapy Assistant         162         13.5           Sociology         132         11.0           SouthArk Success         672         56.0           Spanish         52         4.3           Speech<			
Mathematics         495         41.3           Medical Laboratory Sciences         264         22.0           Microbiology         124         10.3           Music         79         6.6           Nursing Assistant         78         6.5           Occupational Therapy Assistant         246         20.5           Philosophy         93         7.8           Physical Education         76         6.3           Physical Science         200         16.7           Physical Therapist Assistant         300         25.0           Political Science         201         16.8           Practical Nursing         1,196         99.7           Process Technology         27         2.3           Psychology         894         74.5           Radiological Technology         280         23.3           Registered Nursing         510         42.5           Respiratory Therapy Assistant         162         13.5           Sociology         132         11.0           SouthArk Success         672         56.0           Spanish         52         4.3           Speech         249         20.8           Surgical			
Medical Laboratory Sciences         264         22.0           Microbiology         124         10.3           Music         79         6.6           Nursing Assistant         78         6.5           Occupational Therapy Assistant         246         20.5           Philosophy         93         7.8           Physical Education         76         6.3           Physical Science         200         16.7           Physical Therapist Assistant         300         25.0           Political Science         201         16.8           Practical Nursing         1,196         99.7           Process Technology         27         2.3           Psychology         894         74.5           Radiological Technology         280         23.3           Registered Nursing         510         42.5           Respiratory Therapy Assistant         162         13.5           Sociology         132         11.0           SouthArk Success         672         56.0           Spanish         52         4.3           Speech         249         20.8           Surgical Technology         78         6.5           Tec			
Microbiology         124         10.3           Music         79         6.6           Nursing Assistant         78         6.5           Occupational Therapy Assistant         246         20.5           Philosophy         93         7.8           Physical Education         76         6.3           Physical Science         200         16.7           Physical Therapist Assistant         300         25.0           Political Science         201         16.8           Practical Nursing         1,196         99.7           Process Technology         27         2.3           Psychology         894         74.5           Radiological Technology         280         23.3           Registered Nursing         510         42.5           Respiratory Therapy Assistant         162         13.5           Sociology         132         11.0           SouthArk Success         672         56.0           Spanish         52         4.3           Speech         249         20.8           Surgical Technology         78         6.5           Technology         78         6.5           Theater         <			
Music         79         6.6           Nursing Assistant         78         6.5           Occupational Therapy Assistant         246         20.5           Philosophy         93         7.8           Physical Education         76         6.3           Physical Science         200         16.7           Physical Therapist Assistant         300         25.0           Political Science         201         16.8           Practical Nursing         1,196         99.7           Process Technology         27         2.3           Psychology         894         74.5           Radiological Technology         280         23.3           Registered Nursing         510         42.5           Respiratory Therapy Assistant         162         13.5           Sociology         132         11.0           SouthArk Success         672         56.0           Spanish         52         4.3           Speech         249         20.8           Surgical Technology         78         6.5           Technology         78         6.5           Theater         87         7.3           Welding         312<			
Nursing Assistant         78         6.5           Occupational Therapy Assistant         246         20.5           Philosophy         93         7.8           Physical Education         76         6.3           Physical Science         200         16.7           Physical Therapist Assistant         300         25.0           Political Science         201         16.8           Practical Nursing         1,196         99.7           Process Technology         27         2.3           Psychology         894         74.5           Radiological Technology         280         23.3           Registered Nursing         510         42.5           Respiratory Therapy Assistant         162         13.5           Sociology         132         11.0           SouthArk Success         672         56.0           Spanish         52         4.3           Speech         249         20.8           Surgical Technology         78         6.5           Technology         78         6.5           Theater         87         7.3           Welding         312         26.0			
Occupational Therapy Assistant         246         20.5           Philosophy         93         7.8           Physical Education         76         6.3           Physical Science         200         16.7           Physical Therapist Assistant         300         25.0           Political Science         201         16.8           Practical Nursing         1,196         99.7           Process Technology         27         2.3           Psychology         894         74.5           Radiological Technology         280         23.3           Registered Nursing         510         42.5           Respiratory Therapy Assistant         162         13.5           Sociology         132         11.0           SouthArk Success         672         56.0           Spanish         52         4.3           Speech         249         20.8           Surgical Technology         78         6.5           Technology         78         6.5           Theater         87         7.3           Welding         312         26.0			
Philosophy         93         7.8           Physical Education         76         6.3           Physical Science         200         16.7           Physical Therapist Assistant         300         25.0           Political Science         201         16.8           Practical Nursing         1,196         99.7           Process Technology         27         2.3           Psychology         894         74.5           Radiological Technology         280         23.3           Registered Nursing         510         42.5           Respiratory Therapy Assistant         162         13.5           Sociology         132         11.0           SouthArk Success         672         56.0           Spanish         52         4.3           Speech         249         20.8           Surgical Technology         150         12.5           Technology         78         6.5           Theater         87         7.3           Welding         312         26.0			
Physical Education         76         6.3           Physical Science         200         16.7           Physical Therapist Assistant         300         25.0           Political Science         201         16.8           Practical Nursing         1,196         99.7           Process Technology         27         2.3           Psychology         894         74.5           Radiological Technology         280         23.3           Registered Nursing         510         42.5           Respiratory Therapy Assistant         162         13.5           Sociology         132         11.0           SouthArk Success         672         56.0           Spanish         52         4.3           Speech         249         20.8           Surgical Technology         150         12.5           Technology         78         6.5           Theater         87         7.3           Welding         312         26.0			
Physical Science         200         16.7           Physical Therapist Assistant         300         25.0           Political Science         201         16.8           Practical Nursing         1,196         99.7           Process Technology         27         2.3           Psychology         894         74.5           Radiological Technology         280         23.3           Registered Nursing         510         42.5           Respiratory Therapy Assistant         162         13.5           Sociology         132         11.0           SouthArk Success         672         56.0           Spanish         52         4.3           Speech         249         20.8           Surgical Technology         150         12.5           Technology         78         6.5           Theater         87         7.3           Welding         312         26.0			
Physical Therapist Assistant         300         25.0           Political Science         201         16.8           Practical Nursing         1,196         99.7           Process Technology         27         2.3           Psychology         894         74.5           Radiological Technology         280         23.3           Registered Nursing         510         42.5           Respiratory Therapy Assistant         162         13.5           Sociology         132         11.0           SouthArk Success         672         56.0           Spanish         52         4.3           Speech         249         20.8           Surgical Technology         150         12.5           Technology         78         6.5           Theater         87         7.3           Welding         312         26.0			
Political Science         201         16.8           Practical Nursing         1,196         99.7           Process Technology         27         2.3           Psychology         894         74.5           Radiological Technology         280         23.3           Registered Nursing         510         42.5           Respiratory Therapy Assistant         162         13.5           Sociology         132         11.0           SouthArk Success         672         56.0           Spanish         52         4.3           Speech         249         20.8           Surgical Technology         150         12.5           Technology         78         6.5           Theater         87         7.3           Welding         312         26.0			
Practical Nursing         1,196         99.7           Process Technology         27         2.3           Psychology         894         74.5           Radiological Technology         280         23.3           Registered Nursing         510         42.5           Respiratory Therapy Assistant         162         13.5           Sociology         132         11.0           SouthArk Success         672         56.0           Spanish         52         4.3           Speech         249         20.8           Surgical Technology         150         12.5           Technology         78         6.5           Theater         87         7.3           Welding         312         26.0			
Process Technology         27         2.3           Psychology         894         74.5           Radiological Technology         280         23.3           Registered Nursing         510         42.5           Respiratory Therapy Assistant         162         13.5           Sociology         132         11.0           SouthArk Success         672         56.0           Spanish         52         4.3           Speech         249         20.8           Surgical Technology         150         12.5           Technology         78         6.5           Theater         87         7.3           Welding         312         26.0			
Psychology         894         74.5           Radiological Technology         280         23.3           Registered Nursing         510         42.5           Respiratory Therapy Assistant         162         13.5           Sociology         132         11.0           SouthArk Success         672         56.0           Spanish         52         4.3           Speech         249         20.8           Surgical Technology         150         12.5           Technology         78         6.5           Theater         87         7.3           Welding         312         26.0	Practical Nursing		
Radiological Technology       280       23.3         Registered Nursing       510       42.5         Respiratory Therapy Assistant       162       13.5         Sociology       132       11.0         SouthArk Success       672       56.0         Spanish       52       4.3         Speech       249       20.8         Surgical Technology       150       12.5         Technology       78       6.5         Theater       87       7.3         Welding       312       26.0	Process Technology		_
Registered Nursing         510         42.5           Respiratory Therapy Assistant         162         13.5           Sociology         132         11.0           SouthArk Success         672         56.0           Spanish         52         4.3           Speech         249         20.8           Surgical Technology         150         12.5           Technology         78         6.5           Theater         87         7.3           Welding         312         26.0			
Respiratory Therapy Assistant       162       13.5         Sociology       132       11.0         SouthArk Success       672       56.0         Spanish       52       4.3         Speech       249       20.8         Surgical Technology       150       12.5         Technology       78       6.5         Theater       87       7.3         Welding       312       26.0	<u> </u>		
Sociology         132         11.0           SouthArk Success         672         56.0           Spanish         52         4.3           Speech         249         20.8           Surgical Technology         150         12.5           Technology         78         6.5           Theater         87         7.3           Welding         312         26.0			
SouthArk Success         672         56.0           Spanish         52         4.3           Speech         249         20.8           Surgical Technology         150         12.5           Technology         78         6.5           Theater         87         7.3           Welding         312         26.0			
Spanish         52         4.3           Speech         249         20.8           Surgical Technology         150         12.5           Technology         78         6.5           Theater         87         7.3           Welding         312         26.0			
Speech         249         20.8           Surgical Technology         150         12.5           Technology         78         6.5           Theater         87         7.3           Welding         312         26.0			
Surgical Technology         150         12.5           Technology         78         6.5           Theater         87         7.3           Welding         312         26.0	Spanish		
Technology         78         6.5           Theater         87         7.3           Welding         312         26.0			
Technology         78         6.5           Theater         87         7.3           Welding         312         26.0	Surgical Technology	150	12.5
Theater         87         7.3           Welding         312         26.0		78	6.5
<b>Welding</b> 312 26.0		87	7.3
Grand Total 17,048 1,420.7			

Chart 9: Fall 2011 Individual Enrollments' Degree Intent as Determined by their Declared Major

# **Enrollment By Division Fall 2011**

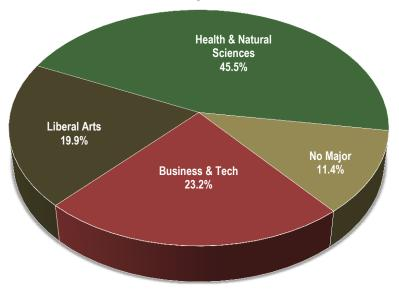


Chart 10: Fall 2011 Student Semester Credit Hours by Division

# SSCH by Division Fall 2011

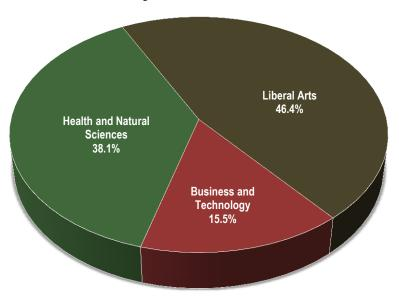


Table 24: 2010-2011 School Year Graduates by Degree and Major as indicated by the Classification of Instructional Programs (CIP) Code

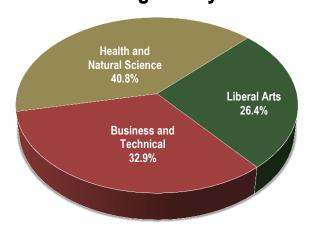
Table 21. 2010 2011 Golloof Tour Graduates by Degree t	iiia iviajoi
Certificate of Proficiency	Count
Hair Care	6
Skin Care	5
Early Childhood Education	8
Law Enforcement Administration	1
Criminal Justice	4
Law Enforcement	4
Network Installation & Repair	5
Basic Industrial Electricity	1
Automotive Diagnostics	9
Basic Auto Maintenance	12
Basic Gas Welding	3
Basic Welding Technology	34
Weld Inspection	1
Welding Layout and Pipefitting	5
Welding-Gas Tungsten Arc	17
Emergency Medical Technician - Ambulance	10
Nursing Assistant	26
Office Occupations	2
Certificate of Proficiency Totals:	153

Technical Certificate	Count
Cosmetology	3
Early Childhood Education	2
General Studies	42
Computer and Network Installation & Repair Technology	2
Industrial Equipment Maintenance Technology	2
Automotive Service Technology	5
Welding Technology	3
Medical Transcription	3
Medical Coding	6
Emergency Medical Technician - Paramedic	11
Surgical Technology	2
Practical Nursing	59
Business Computer Information Systems	1
Office Occupations	10
General Business	6
Technical Certificate Totals:	157

Associate Degree	Count
Network Security Technology	3
Teaching	6
Early Childhood Education	3
General Education	35
General Technology	6
Criminal Justice	12
Occupational Therapy Assistant	9
Physical Therapist Assistant	21
Emergency Medical Technician	3
Radiologic Technology	12
Surgical Technology	2
Nursing	17
Office Occupations	2
General Business	3
Associate Degree Totals:	134

Chart 11: 2010-2011 School Year Degrees Awarded by Division

# 2010-2011 Degrees by Division



### Adult Basic Education, Corporate and Community Education, and Career Pathways

Table 25:2010-2011 Adult Basic Education Participation

Entering Educational Functioning Level	Total Number Enrolled	Total Attendance Hours	Total Completed Level	Completed a level & Advanced 1 or more Levels	Number Separated Before Completed	Number Remaining within Level	Percentage Completing Level
ABE Beginning Literacy	17	843	8	8	9	0	47
ABE Beginning Basic Education	119	8,382	41	41	78	6	34
ABE Intermediate Low	282	18,230	120	120	162	15	43
ABE Intermediate High	321	1,980	130	130	191	12	40
ASE Low	214	5,940	57	57	157	3	27
ASE High	139	4,020	11	11	128	4	1
ESL Beginning Literacy	4	154	1	1	3	1	25
ESL Beginning Low	15	450	3	3	12	0	2
ESL Beginning High	7	205	2	2	5	1	29
ESL Intermediate Low	1	73	1	1	0	0	100
ESL Intermediate High	3	57	1	1	2	0	33
ESL Advanced	0	0	0	0	0	0	0
Total	1,122	53,334	375	375	747	42	33

Table 26: 2010-2011 Corporate and Community Enrollments

Corporate Education 2010-2011				
Total Instruction Hours	1,869			
Total Students	2,070			
Total Contact Hours	29,905			
C-Stop Classes	102			
Computer Classes	10			
Apprenticeship Classes	4			
Contract Training Classes	17			

Community Education 2010-2011		
Classes Offered	256	
Students Served	1,393	
Total Contact Hours	11,253.50	

Table 27: 2010-2011 Career Pathways Enrollments and Degrees Awarded

Career Pathway Initiative FY 2010 FY 20		011	
Enrollment	208		200
Certificates/Degrees	93		92
Employability Certificates	-	-	44
Clerical Certificates			
Industrial Certificates			1
Certificates of Proficiency			11
Technical Certificates			21
Associate Degrees			9
Silver Career Readiness Certificates (CRC)			4
GED's			2

### **Longitudinal Data**

All longitudinal data was pulled directly from the released ADHE records. The retention and graduation rates were calculated from an initial cohort of full-time (15 hour) first time freshmen.

Table 28: Ethnicity Profile for Individual Enrollments from Fall 2006 to Fall 2011

Ethnicity for	Fall	'06	Fall	<b>'</b> 07	Fal	l '08	Fal	l '09	Fal	l '10	Fall	<b>'11</b>
Individual Enrollments	М	F	М	F	М	F	М	F	М	F	М	F
African American	66	352	85	390	104	458	111	492	101	572	133	557
Caucasian	241	568	257	549	298	623	350	750	340	692	329	678
Asian	1	2	1	3	2	6	1	5	5	4	3	3
Hispanic	4	11	2	10	4	12	10	19	16	22	23	25
American Indian	2	2	2	1	0	2	1	8	3	2	1	4
Unknown	3	8	4	6	5	5	10	19	9	15	6	11
Gender Total	317	943	351	959	413	1,106	483	1,293	474	1,307	495	1278
Total	1,2	260	1,3	310	1,	519	1,	776	1,	781	1,7	773

Table 29: Retention Rates from Fall to Fall (1 year) for Fall 2007 to Fall 2010 as Reported by ADHE

Year	Cohort	Retention	Cohort success
2007	99	50.5	51.5
2008	127	52.0	55.1
2009	161	47.8	50.9
2010	146	47.3	50.0

Table 30: Graduation rates within 150% of the expected completion time 2004-2008 as Reported by ADHE

Year	Cohort	Transfer	Associates	Technical Certificates	<b>0</b> †		Retained	Success
2004	212	13.2	16.0	7.1	1.4	24.5	17.9	42.5
2005	161	13.7	8.1	3.1	0.6	11.8	16.8	28.6
2006	106	6.6	6.6	5.7	-	12.3	27.4	39.6
2007	99	10.1	4.0	2.0	1.0	7.1	37.4	44.4
2008	127	11	6.3	0.8	3.1	10.2	30.7	40.9

#### Institutional Information

Table 31: Financial Aid Awards by Type

Financial Aid Awards	2007-2008		200	08-2009	200	9-2010	2010-2011		
Award Type	Recipients	Total Amount	Recipients Total Amou		Recipients	Total Amount	Recipients	Total Amount	
Grants	943	\$2,242,493	1,078	\$3,023,616	1,171	\$4,229,556	1,270	\$4,791,348	
Loans	452	\$1,913,640	560	\$2,864,559	650	\$3,393,678	717	\$3,995,560	
Scholarships	222	\$287,833	222	\$293,858	217	\$280,428	516	718,201.58	
Student Employment	46	\$74,713	54	\$97,518	57	\$82,078	50	\$92,449	
Grand Totals	1,663	\$4,518,679	1,914	\$6,279,551	2,095	\$7,985,740	2,553	\$9,597,558	

Chart 12: Employment Status by Gender as of November 2011 using the IPEDS definitions for each employment category

	Full- Time	Part- Time
Total Number of Staff	167	58
Professional Staff	110	58
Primary Instruction	61	57
Executive/Administrative/Managerial	30	0
Other Professionals (support/service)	19	1
Non-Professional Staff	57	0
Technical and Paraprofessional	3	0
Clerical/Secretarial	32	0
Skilled Crafts	4	0
Service/Maintenance	18	0

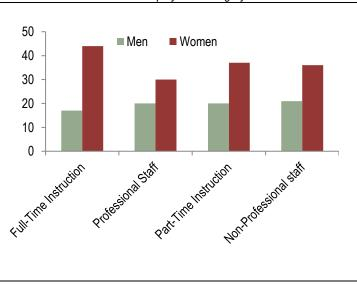


Table 32: Revenues and Expenses for the 10-11 Fiscal Year

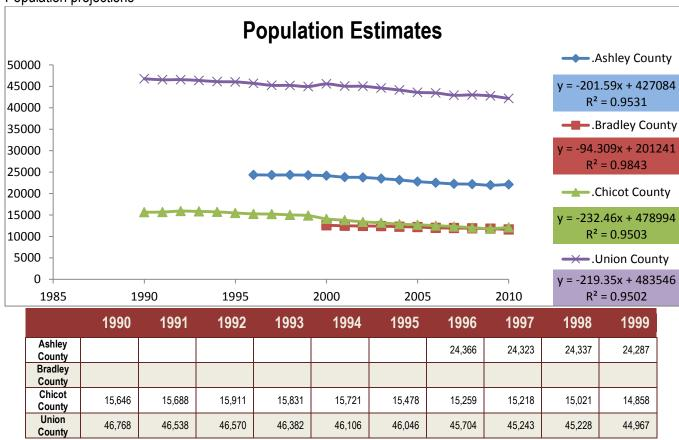
Table 32. Nevellues and Expenses for the 10-1	i i iscai i <del>c</del> ai
Unrestricted Revenues	FY 10-11
Tuition and Fees	\$4,515,680
State/ Local Appropriations	\$6,913,577
Investments and Annuity Income	\$63,680
Contributions	\$41,055
Auxiliary	\$1,236,523
Other	\$186,915
Total	\$12,957,430

Unrestricted Expenses	FY 10-11
Instructional/ Departmental/ Library	\$5,780,519
Student Services	\$789,367
Operation and Maintenance of Plant	\$1,380,279
Administration	\$2,557,634
Auxiliary	\$1,270,382
Other	\$1,066,755
Total	\$12,844,936

### For any additional information, please contact:

Stephanie Tully-Dartez, PhD
Director of Institutional Effectiveness and Research
South Arkansas Community College
300 South West Ave
El Dorado, AR, 71731
870.864.8413 (P)
870.864.7190(F)

# Appendix A Population projections



	2000	2001	2002	2003	2004	2005	2006	2007	2008	2009	2010
Ashley County	24,160	23,823	23,758	23,478	23,171	22,783	22,515	22,258	22,186	21,941	22126
Bradley County	12,603	12,487	12,438	12,395	12,268	12,196	11,986	11,964	11,899	11,790	11638
Chicot County	14,083	13,769	13,390	13,180	12,857	12,720	12,501	12,308	12,045	11,823	12102
Union County	45,572	45,047	45,021	44,602	44,151	43,605	43,460	42,933	43,005	42,782	42180